AVR LAMBDA SERIES 150V

(3PH-100KVA)







APPLICATION







Factories

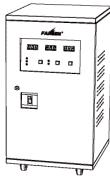


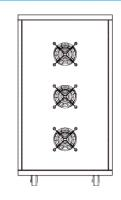
Agricultural fields

BENEFITS

- ☑ High Efficiency
- ☑ 100% Unbalanced loadind capability between three phasees
- Digital Display
- Advanced protection
- ✓ strong Overload ability
- ☑ Configurable Normal Output Voltage (optional)
- oxdot Isolated manual Bypass switch
- ✓ Surge protection Device (optional)
- Servo Motor type

SCHEMATIC







 $\mathsf{FARBER}\text{-}\mathsf{OVERLOAD}^{\mathsf{TM}}$

Offers very high current for 30



FARBER-TRANSFER™

Instant transfer of power through zero-crossing detection



FARBER-TECHTOR™

Protects against over voltage



FARBER-TECHTOR™

Protects against under voltage



FARBER-TECHTOR™

Protects against over heat

LCD FEATURES _____





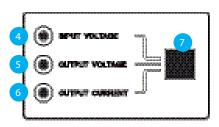
PHASE A (AB)

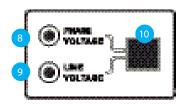
PHASE B (BC)





PHASE C (CA)





- 1. Display of phase A (AB)
- 2. Display of phase B (BC)
- 3. Display of phase C (CA)
- 4. Input voltage indicator
- 5. Output voltage indicator
- 6. Output current indicator
- 7. Switch button of input & output voltage
- 8. Phase voltage indicator
- 9. Line voltage indicator
- 10. Switch button of phase & line voltage
- 11. Display button(DELAY=180S, NO DELAY=6S)

SPECIFICATION

MODEL NUMBER	FA-AVR-150V-100KVA/SVR3PH INPUT
Rated Input Voltage	L1—L2/380V L2—L3/380V L1—L3/380V
Input Voltage Range	260-430V or customized
Input frequency	45-65HZ
Power Factor	0.98
	OUTPUT
Rated Output Voltage	L1—L2/380V L2—L3/380V L1—L3/380V
Output Precision	±3% (±1% optional)
Response time	<1s, against 10% variation of input voltage
Efficiency	>96%
Loading Ability	120% for 180s, 150% for 30s, 200% for 10s, 300% for 5s
	DISPLAY
Input Voltage	Line Voltage AB,BC, CA Phase Voltage A, B, C
Output Voltage	Line Voltage AB,BC, CA Phase Voltage A, B, C
Output Current	Phase Current: A, B, C
	PROTECTION AND ALARM
Output Under Voltage	Output cuttoff by contactor + "L" in display + Buzzer beeping
Output Over Voltage	Output cuttoff by contactor + "H" in display + Buzzer beeping
Overload	Output cuttoff by contactor + "F" in display + Buzzer beeping
Over Termperature	Output cuttoff by contactor + "C" in display + Buzzer beeping
Phase failure	Output cuttoff by contactor + Buzzer beeping
Wrong Phase sequency	Cant switch on regulator "P" in display + Buszzer beeping
Short Circuit	Input cutoff by air breaker
Bypass	Isolated manual bypass switch
Output Delay time	6s/180s selectable
Surge/Spike	Optional, Replaceable SPD
	SAFETY
Insulation V / R	2,000V/60s / $>5M\Omega$
Creepage Distance	>8mm
Grounding Resistance	>0.1ΜΩ
Insulation Class of coil	Class F (155C)
Cooling Mode	Cooling Fan
IP Level	IP20
Audible Noice	<65dB at 1m distance with full load
	OPERATING CONDITIONS
operating Termperture	- 5°C - + 45°C
Operating humidity	10%-90%, non-condesing







FARBER-TECHTOR™

Protects against short circuit



FARBER-WARNER™
In case of any fault or emergency, an alarm will sound



FARBER-ACCURACY™

Servo motor To ensure
the accuracy and
stability of the output
voltage



FARBER-RESTARTER™
AVR will auto-run after overload protection

